

SERIES 62F

1/2" Package, Lighted Shaft



FEATURES

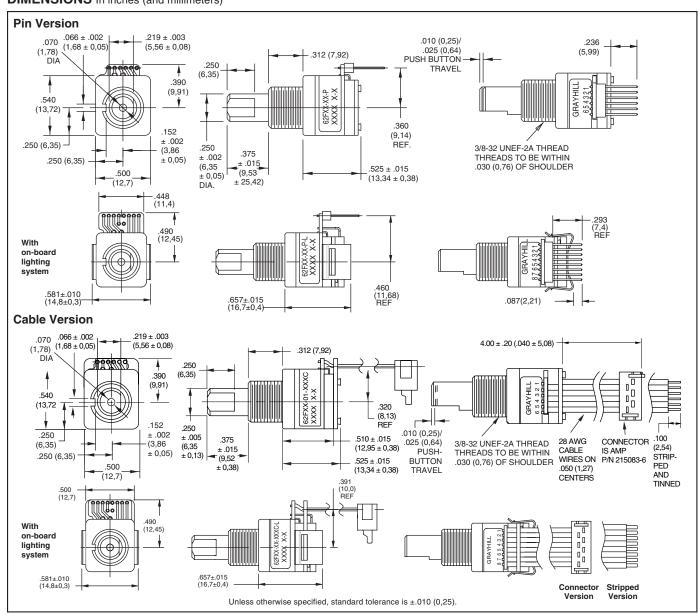
- Integrated Self-Lighting System for Knob Illumination
- 1 Million Rotational Cycles
- 1/2" Package
- Compatible with CMOS, TTL and **HCMOS** Logic
- Optional Integral Pushbutton
- · Choices of Cable Length and **Terminations**
- Other Customized Solutions Available

APPLICATIONS

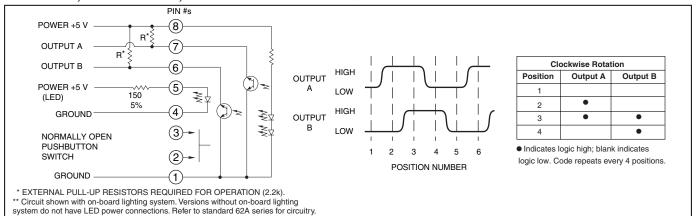
- Global Positioning/Driver Information Systems
- Medical Equipment
- Cockpit Controls
- Mixing Boards



DIMENSIONS In inches (and millimeters)



CIRCUITRY, TRUTH TABLE, AND WAVEFORM Standard Quadrature 2-Bit Code



SPECIFICATIONS

Pushbutton Switch Ratings

Rating: 5 Vdc, 10 mA, resistive Contact Resistance: less than 10 ohms (TTL or CMOS compatible)

Pushbutton Life: 3 million actuations

minimum

Contact Bounce: less than 4 mS at make and less than 10 mS at break Actuation Force: 500 ±300 grams Pushbutton Travel: .010/.025 inch

Switch Ratings

Coding: 2-bit quadrature coded output Operating Voltage: 5.0 ±.25 Vdc Voltage Breakdown: 250 Vac between

mutually insulated parts

Supply Current: 30 mA maximum **Logic Output Characterisitics:** Logic High: 3.8 Vdc minimum Logic Low: 0.8 Vdc maximum Rotational Life: 1,000,000 cycles minimum

(One cycle is a rotation through all positions

and a full return)

Minimum Sink Current: 2.0 mA Power Consumption: 150mW maximum Optical Rise and Fall Times: less than 30 mS maximum

Operating Torque:

Detent: 2.0 ±1.4 in-oz initially Non-detent: less than 1.5 in-oz initially Shaft Push Out Force: 45 lbs minimum Mounting Torque: 15 in-lbs maximum Terminal Strength: 15 lbs cable pull-out force

Operating Speed: 100 RPM maximum Axial Shaft Play: .010 maximum

Environmental Ratings

Operating Temperature Range: -40°C to 85°C Storage Temperature Range: -55°C to 100°C Relative Humidity: 90-95% at 40°C for 96

Vibration Resistance: Harmonic motion with amplitude of 15G's, within a varied 10 to 2000 Hz frequency for 12 hours per MIL-STD-202, Method 204

Mechanical Shock: Test 1: 100G for 6 mS, half sine, 12.3 ft/s; Test 2: 100G for 6 mS, sawtooth,

9.7 ft/s

Materials and Finishes

Code Housing: Reinforced thermoplastic

Shaft: Aluminum Bushing: Zinc casting

Shaft Retaining Ring: Stainless steel **Detent Spring:** Stainless steel

Printed Circuit Boards: NEMA grade FR-4

gold over nickel or palladium Terminals: Brass, tin-plated

Mounting Hardware: One brass, nickel-plated nut and stainless steel lockwasher supplied with each switch. Nut is 0.094 inches thick by

0.562 inches across flats Rotor: Thermoplastic

Code Housing: Thermoplastic Pushbutton Dome: Stainless steel Dome Retaining Disk: Thermoplastic Pushbutton Housing: Thermoplastic Phototransistor: Planar Silicon NPN Pushbutton Contact: Brass, nickel-plated Flex Cable: 28 AWG, stranded/top coated wire, PVC coated on .050 or .100" centers (cabled

version)

Header Pins: Phospher bronze, tin-plated

Spacer: ABS

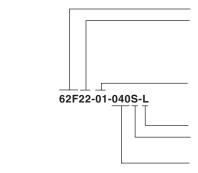
Backplate/Strain Relief: Stainless steel

Lockwasher: Stainless steel Light Pipe: Thermoplastic **LED Housing:** Thermoplastic

OPTIONS

Contact Grayhill for custom terminations, shaft and bushing configurations, and resolutions. Control knobs are also available.

ORDERING INFORMATION



Series

Angle of Throw: Detent

 $11 = 11.25^{\circ}$ or 32 pos. $15 = 15^{\circ}$ or 24 positions $18 = 18^{\circ} \text{ or } 20 \text{ pos.}$ $22 = 22.5^{\circ}$ or 16 positions

Non-detent

 $01 = 11.25^{\circ}$ or 32 positions $05 = 15^{\circ}$ or 24 positions $08 = 18^{\circ}$ or 20 positions $02 = 22.5^{\circ}$ or 16 positions

Pushbutton Option: 01 = w/o pushbutton, 02 = with pushbutton

LED: blank = no LED, L = supplied with LED

Termination: S = Stripped cable; S-L = Stripped cable, LED; C = Connector; C-L = Connector, LED; P = Pin; P-L = Pin, LED

Cable Termination: 040 = 4.0in. Cable is terminated with Amp P/N 215083-6.

See Amp Mateability guide for mating connector details. *Eliminate cable length if ordering pins. (Ex: 62A22-02-P)

Custom materials, styles, colors, and markings are available. Control knobs available.

Available from your local Grayhill Component Distributor. For prices and discounts, contact a local Sales Office, an authorized local Distributor, or Grayhill.