



Power Over Ethernet (PoE)/PD Configurable Transformer

Description

- Versatile design allows multiple output variations
- Forward topology, 300Khz switching frequency
- Input range from 29.5-60V
- 1500VAC isolation between primary and secondary
- Power 26watts
- Low leakage inductance


Applications

- For IEEE 802.3af-compliant Power over Ethernet applications
- UPS, VoiP Phone, Wireless LAN Access point, Bluetooth Access point, Network Camera, Building Access Systems
- Retail Point-of-information systems
- Vending/Gaming Machines

Environmental Data

- Storage temperature range: -40°C to +125°C
- Operating ambient temperature range: -40°C to +85°C (range is application specific)
- Solder reflow temperature: +260°C max. for 10 seconds maximum





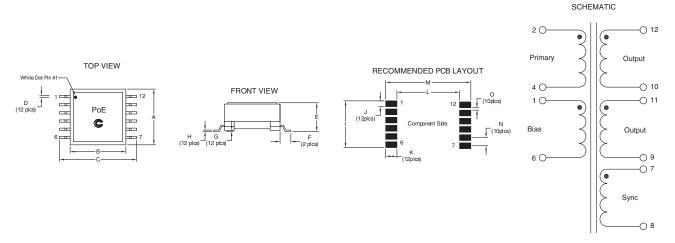
Packaging

• Packaging information: 115 parts per 13" reel

						DCR/	DCR/	DCR/	DCR/	Leakage	Pri		
		Primary				Pri	Sec	Bias	Sync	Induct.	Current	Turns ratio pins Pri (2 - 4):	
		Induct.				(ohms)	(ohms)	(ohms)	(ohms)	(uh)	Pk	V1 (12 - 10): V2 (11 - 9):	
Part Number	Watts	(uH)	Output	Bias	Sync	max	max	max	max	typ.	(Adc)	Bias (1 - 6): Sync (7 - 8)	
PoE26W3.3VS5-R	26	160	(2)x3.3V@4.0A	10.0V@0.1A	5V@0.1A	0.100	0.025	0.90	0.42	1.0	2.6	1:0.29:0.29:0.83:0.42 +/-2%	
PoE26W3.3VS10-R	26	160	(2)x3.3V@4.0A	10.0V@0.1A	10V@0.1A	0.100	0.025	0.90	0.90	1.0	2.6	1:0.29:0.29:0.83:0.83 +/-2%	
PoE26W5V-R	26	160	(2)x5.0V@2.6A	10.0V@0.1A	5.0V@0.1A	0.100	0.050	0.90	0.42	1.0	2.6	1:0.42:0.42:0.83:0.42 +/-2%	

⁽¹⁾ Test parameters: 100kHz, 0.100Vrms, 0.0Adc

Mechanical Diagram



DIMENSIONS

	Α	В	С	D	Е	F	G	Н	I			L	М		
	mm	J	K	mm	mm	N	0								
L	max.	ref.	max.	ref.	max.	ref.	ref.	ref.	ref.	mm	mm	ref.	max.	mm	mm
	21.5	22.0	28.5	0.7	10.8	2.95	0.1	0.4	17.25	2.25	3.15	23.2	29.5	3.0	0.75

¹⁾ Tolerances A - H are \pm 0.25mm unless specified otherwise.

- 2) Tolerances I O are \pm 0.10mm unless specified otherwise
- 2) All soldering surfaces are coplaner to within ± 0.102mm.

⁽²⁾ DCR limits maximum @ 20°C

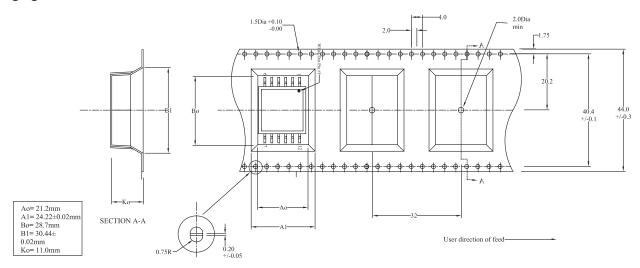
⁽³⁾ Leakage Inductance 300kHz, 0.01Vrms, 0.0Adc





Power Over Ethernet (PoE)/PD Configurable Transformer

Packaging Information





Data Sheet 4339 0808 Visit us on the Web at www.cooperbussmann.com

© Cooper Electronic Technologies 2007 1225 Broken Sound Pkwy. Suite F Boca Raton, FL 33487 Tel: +1-561-998-4100 Toll Free: +1-888-414-2645 Fax: +1-561-241-6640

This bulletin is intended to present product design solutions and technical information that will help the end user with design applications. Cooper Electronic Technologies reserves the right, without notice, to change design or construction of any products and to discontinue or limit distribution of any products. Cooper Electronic Technologies also reserves the right to change or update, without notice, any technical information contained in this bulletin. Once a product has been selected, it should be tested by the user in all possible applications.

Life Support Policy: Cooper Electronic Technologies does not authorize the use of any of its products for use in life support devices or systems without the express written approval of an officer of the Company. Life support systems are devices which support or sustain life, and whose failure to perform, when properly used in accordance with instructions for use provided in the labeling, can be reasonably expected to result in significant injury to the user.